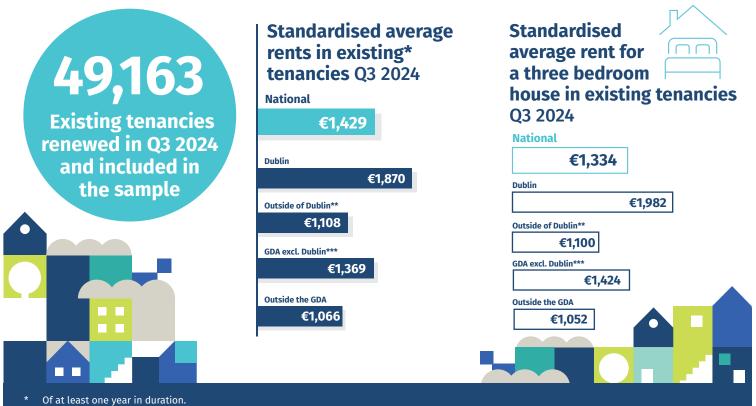
The RTB Q3 2024 Existing Tenancies Rent Index



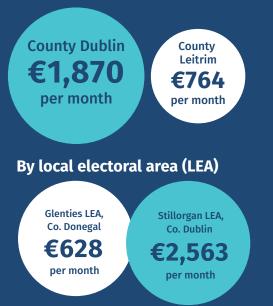
- ** The area outside of Dublin takes into account every tenancy that is not in county Dublin. This area is also referred to as 'Non-Dublin'.
- *** GDA Greater Dublin Area. For comparison purposes, Dublin is excluded from the GDA region in the RTB Index and thus the GDA refers to the surrounding counties of Meath, Kildare, and Wicklow.

Year-on-Year rate of change (%) in standardised average rent in existing tenancies, Q3 2024

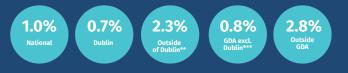


Highest and lowest standardised average rents in existing tenancies, Q3 2024

By county



Quarter-on-Quarter rate of change (%) in standardised average rent in existing tenancies, Q3 2024



Standardised average rent in existing tenancies, by county Q3 2024

Dublin	1	
Kildare		■ €1,870
	€1,427	
Wicklow	€1,348	
Meath	€1,306	
Galway	€1,287	
Cork	€1,204	
Louth	€1,203	
Limerick	€1,137	
Kilkenny	€1,002	
Laois	€992	
Carlow	€989	
Waterford	€980	
Westmeath	€966	
Kerry	€956	
Offaly	€950	
Wexford	€944	
Clare	€943	
Cavan	€930	
Mayo	€930	
Sligo	€921	
Roscommon	€921	
Longford		
Tipperary	€884	
	€851	
Monaghan	€810	
Donegal	€806	
Leitrim	€764	
	0 500 1000 1500	2000